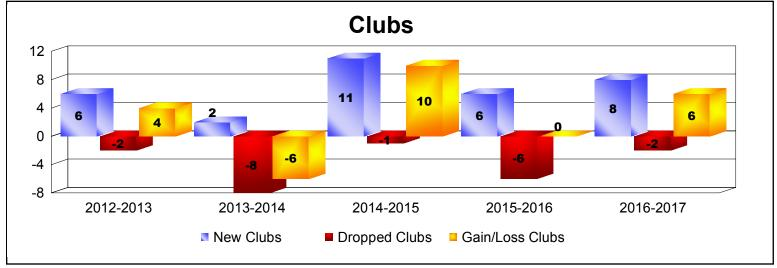
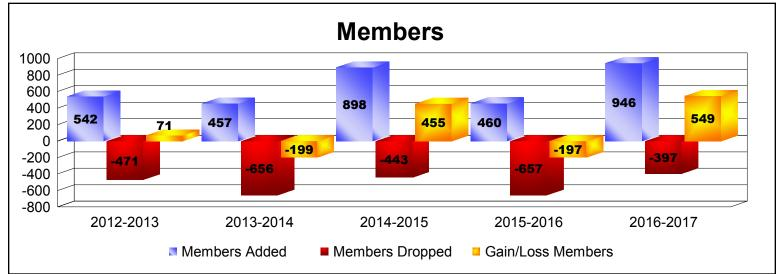
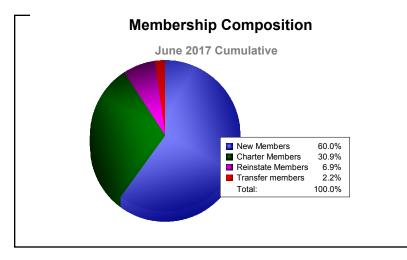
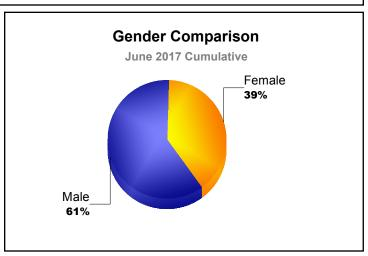
District 321B1 As of June 2017 Cumulative

| Year | New Clubs | Dropped Clubs | Gain/ Loss Clubs | New Members | Charter Members | Reinstate Members | Transfer Members | Total Member Added | Total Members Dropped | Gain/ Loss Members |
|-----------|--------------|------------------|------------------------|----------------|--------------------|----------------------|---------------------|--------------------------|-----------------------------|--------------------------|
| 2012-2013 | 6 | -2 | 4 | 322 | 141 | 65 | 14 | 542 | -471 | 71 |
| 2013-2014 | 2 | -8 | -6 | 211 | 122 | 88 | 36 | 457 | -656 | -199 |
| 2014-2015 | 11 | -1 | 10 | 569 | 293 | 25 | 11 | 898 | -443 | 455 |
| 2015-2016 | 6 | -6 | 0 | 266 | 162 | 29 | 3 | 460 | -657 | -197 |
| 2016-2017 | 8 | -2 | 6 | 568 | 292 | 65 | 21 | 946 | -397 | 549 |
| Average | 7 | -4 | 3 | 387 | 202 | 54 | 17 | 661 | -525 | 136 |









MBR0065 Page 1 of 1 7/21/2017 12:50:16PM